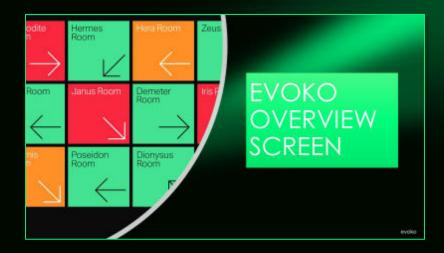


clever workplace solutions

Self-hosted suite







A Tue Aug 20 at at a second at	S-10 people	EVOKO BOOKING	
Les 11Fort			
Blue Roam 1 (3) There 101			
Garrens room A titrour b			



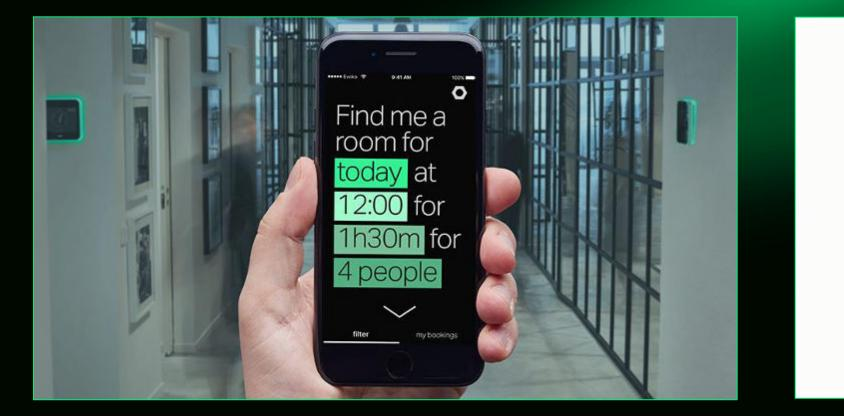
evoko



"GET A ROOM" SMARTPHONE APP

Easily find and book a room – directly from your smartphone

The "get a room" app will make room booking on-the-go even easier





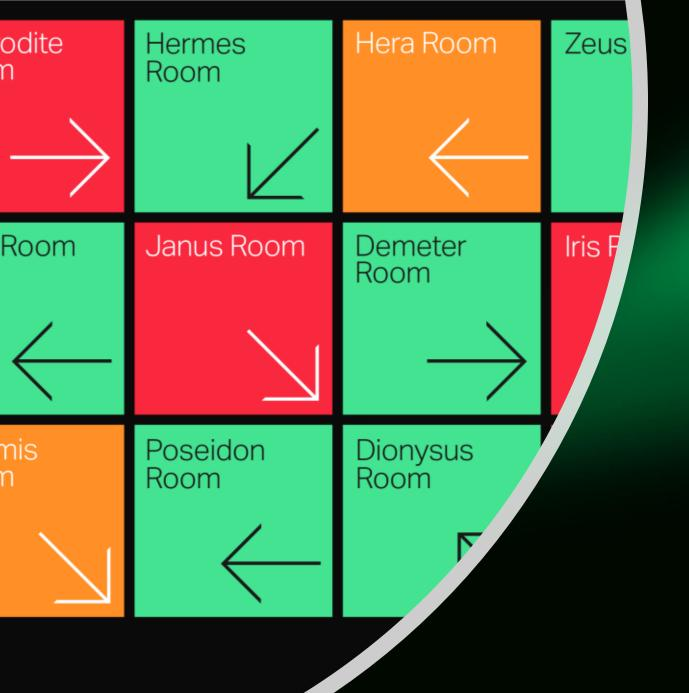
Simple selections to quickly find a room that fits your needs

Select date, starting time, meeting duration, number of people and equipment – and invite your colleagues

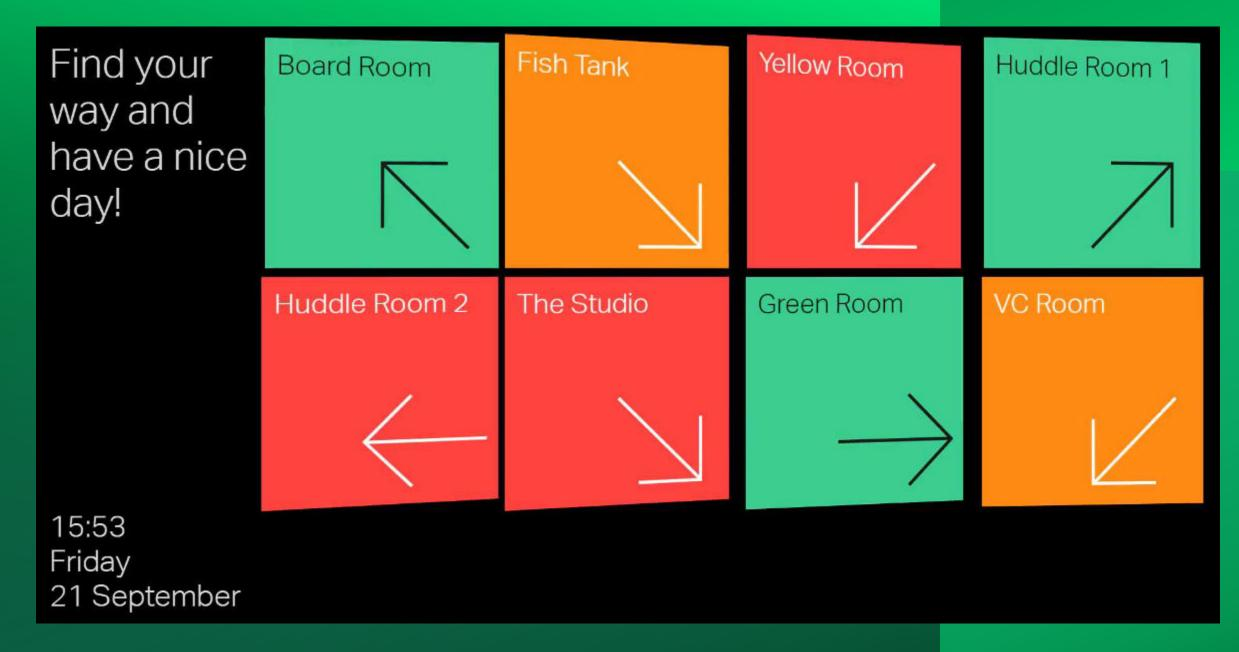


Set up "get a room" app in no time Step-by-step instructions available on our knowledge base

EVOKO support					of Submit a request of Sign in
	Q, Cart a store			William .	
	Articles in this section Day: Lintroduction Day: 2 boating system preparation Day: 2 boating system preparation Day: 2 boating system Day: 2 boating system	Get started with the Evoko Langeted Freehous to provide a provide a provide a provide a set of the points to the reversing too. With easy to use filters like time, can fact, along with suggestions if your preferred room is of test	Reper easy' Book, share and invite coleagues pacify it equipment, you't see best matches t available. Qualit and single: Efficiency at its		
	Room Age				



EVOKO OVERVIEW SCREEN



8

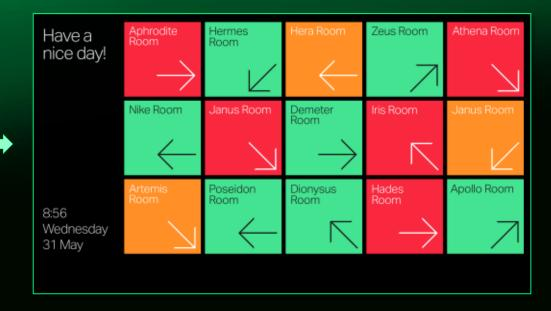
Use a large screen to display current status of selected rooms

Room overview and meeting overview for a building or floor, to help easily find an available room or your meeting



meeting overview

room overview



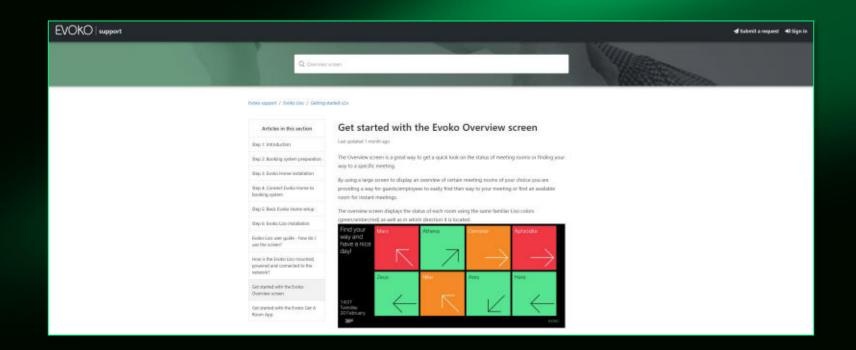
You can set up unlimited number of evoko overview screens

A great way to get a quick status of your meeting rooms or finding your way to a specific meeting

- Configure your overview screen:
 - Screen orientation (portrait/landscape)
 - Rooms/Building/Floor to show
 - Select number of rows/columns to display
 - Greeting message
 - Select if you want a directional arrow pointing to each room, from where the overview screen will be physically located
- Add company logo in the left bottom section of the overview screen

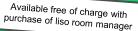
Layout name Paris Office, Reception 1st floor	
Hereage Find your way and have a nice day!	
Direction Show direction arrows	Fip from 5.5 8 15 s
Number of solumns 3	Number of must
	beatleroom beatleroom -
	\rightarrow \rightarrow \rightarrow
	beatleroom beatleroom beatleroom
	\rightarrow \rightarrow \rightarrow
	beatleroom beatleroom beatleroom
	\rightarrow \rightarrow \rightarrow

Set up "evoko overview screen" in no time Step-by-step instructions available on our knowledge base



all buildings - Il floors -		1 person - res 2-5 people
◀ Tue Aug 20 ▶	00 01 02 03	5-10 people
Pusco La Floor 5		15-20 people 20+ people
Blue room ² 10 Floor 5		
Groupie 20 Floor 5		
Glenn 20 Floor 2		
Green Room 30 Floor 101	_	
Helsinki room & 8 Floor 2		
Liso Å 6 Floor 5	_	
Blue Room 2 20 Floor 101	_	
Gamme room ² 6 Floor 5		

EVOKO BOOKING



Evoko booking is a stand-alone booking system for liso room manager

Perfect for co-working spaces and multi-tenant environments

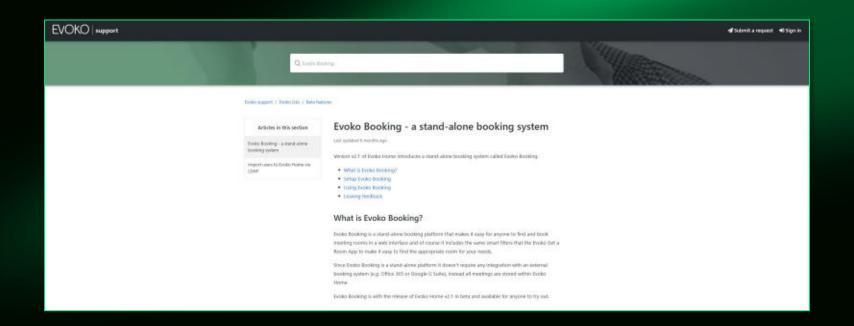
- Evoko booking is a stand-alone booking platform that doesn't require integration with an external booking system (e.g. Office 365 or Google G Suite)
 - It can be on top of your existing booking system.
- Evoko booking makes it easy for anyone to find and book meeting rooms in a web interface, with the same smart filters as "get a room" app to find a room that fits your needs:
 - o Availability
 - o Location
 - o Equipment
 - o Room size# of participants
- Bookings are made directly in a web browser and stored in evoko home
- Evoko booking is available for anyone to try out!





Set up "evoko booking" in no time

Step-by-step instructions available on our knowledge base





ACCESSORIES

EVOKO LISO TILT WALL MOUNTING KIT



EVOKO LISO TILT GLASS WALL MOUNTING KIT





EVOKO LISO FREESTAND



ERM2025

EVOKO LISO FREESTAND BOLTABLE





clever workplace solutions

www.meetevoko.com